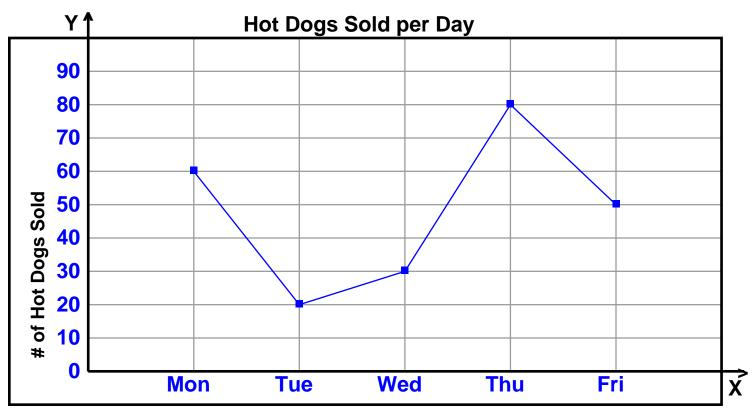
Name :	 Score :	
Teacher :	 Date :	

Single Line Graph Comprehension

Graph the given information as a line graph.



Day

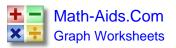
How many hot dogs were sold on Mon?

How many hot dogs were sold on Thu?

Did the number of hot dogs sold incr. or decr. between Tue and Wed?

Were more hot dogs sold in Wed or Tue?


Which day had the fewest number of hot dogs sold?



Name :	 Score :	
Teacher :	 Date :	

Single Line Graph Comprehension

Graph the given information as a line graph.



Math-Aids.Com Graph Worksheets